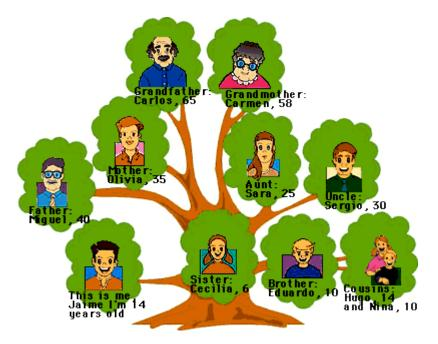





## • Monday, November 25<sup>th</sup> 2019

Language Arts: Make a family tree. In a sheet of paper you can draw or put pictures of your family. In school you will expose to the class with the help of your teacher. Remember to copy the instructions and the date in your notebook.



## • Tuesday, November 26<sup>th</sup> 2019

**Grammar:** match the family members with the person. Remember to copy the instructions and the date in your notebook.








**Oral speaking: practice saying the next words out loud.** Remember to copy the instructions and the date in your notebook. (Firma de padre de familia)\_\_\_\_\_.

Mother Father Sister Brother Baby Grandmother Grandfather Aunt Uncle Cousin


## • Wednesday, November 27<sup>th</sup> 2019

Science: Color the astronaut as it says. Remember to copy the instructions and the date in your notebook. (bring a paper cup to school and 2 meters of string) Traer un vaso de papel y 2 metros de hilo a clase.



1= blue	
2= red	
3= yellow	
4= green	
5= purple	
6= black	
7= orange	

**Reading and Writing**: look and copy in your notebook. Remember to copy the instructions and the date in your notebook.







## • Thursday, November 28<sup>th</sup> 2019

Grammar: In your notebook write the next words three times each. Remember to copy the instructions and the date in your notebook.

Mother Father Sister Brother Baby Grandmother Grandfather Aunt Uncle Cousin

Language Arts: circle all the vowels you see. (a, e, I, o, u) Remember to copy the instructions and the date in your notebook.

The a circle them with color red. The e circle them with color blue. The i circle them with orange. The o circle them green. The u circle them purple.

a	е	i	Ο	U	Ο
е	i	a	е	U	Ο
a	i	ο	U	İ	е
0	a	U	Ο	U	a
е	е	е	i	ο	U
U	U	İ	е	е	i
i	Ο	a	a	a	е

"Your teachers wish you to enjoy your weekend. "